

# **DAILY BULLION REPORT**

7 Dec 2023

- BULLDEX
- GOLD
- SILVER



Kedia Stocks & Commodities Research Pvt. Ltd.







#### **BULLDEX SNAPSHOT**

Commodity	Expiry	Open	High	Low	Close	% Change
MCXBULLDEX	22-Dec-23	16300.00	16442.00	16231.00	16299.00	0.15
MCXBULLDEX	24-Jan-24	0.00	0.00	0.00	16435.00	0.14

#### **BULLION SNAPSHOT**

Commodity	Expiry	Open	High	Low	Close	% Change
GOLD	5-Feb-24	62250.00	62567.00	62201.00	62440.00	0.41
GOLD	5-Apr-24	62670.00	62950.00	62593.00	62804.00	0.46
GOLDMINI	5-Jan-24	62169.00	62419.00	62055.00	62269.00	0.36
GOLDMINI	5-Feb-24	62235.00	62569.00	62226.00	62449.00	0.40
SILVER	5-Mar-24	75454.00	75698.00	74751.00	74831.00	-0.60
SILVER	3-May-24	76590.00	76794.00	75907.00	75969.00	-0.57
SILVERMINI	29-Feb-24	75449.00	75644.00	74802.00	74876.00	-1.91
SILVERMINI	30-Apr-24	76523.00	76700.00	75910.00	75972.00	-5.58

#### **OPEN INTEREST SNAPSHOT**

Commodity	Expiry	% Change	% Oi Change	Oi Status
MCXBULLDEX	22-Dec-23	0.15	-1.88	Short Covering
MCXBULLDEX	24-Jan-24	0.14	0.00	Short Covering
GOLD	5-Feb-24	0.41	0.62	Fresh Buying
GOLD	5-Apr-24	0.46	14.83	Fresh Buying
GOLDMINI	5-Jan-24	0.36	-2.50	Short Covering
GOLDMINI	5-Feb-24	0.40	0.08	Fresh Buying
SILVER	5-Mar-24	-0.60	-4.53	Long Liquidation
SILVER	3-May-24	-0.57	4.75	Fresh Selling
SILVERMINI	29-Feb-24	-0.52	-1.91	Long Liquidation
SILVERMINI	30-Apr-24	-0.50	-5.58	Long Liquidation

#### INTERNATIONAL BULLION SNAPSHOT

Commodity	Open	High	Low	Close	% Change
Gold \$	2019.74	2036.30	2017.27	2024.90	0.39
Silver \$	24.19	24.36	23.87	23.93	-0.77

#### **RATIOS**

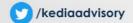
Ratio	Price	Ratio	Price	Ratio	Price
Gold / Silver Ratio	83.44	Silver / Crudeoil Ratio	12.86	Gold / Copper Ratio	88.15
Gold / Crudeoil Ratio	10.73	Silver / Copper Ratio	105.64	Crudeoil / Copper Ratio	8.22

Disclaimer: http://bit.ly/2ziDavw













### Important levels for Jewellery/Bullion Dealers



Booking Price for Sellers	Booking Price for Buyers
62750.00	62130.00
62960.00	61920.00



Booking Price for Sellers	Booking Price for Buyers
75551.00	74111.00
76311.00	73351.00



Booking Price for Sellers	Booking Price for Buyers
83.55	83.19
83.77	82.97



Booking Price for Sellers	Booking Price for Buyers		
2040.10	2014.80		
2053.00	2001.90		



Booking Price for Sellers	Booking Price for Buyers
24.35	23.53
24.66	23.22

## Click here for download Kedia Advisory Special Research Reports



















Disclaimer: http://bit.ly/2ziDavw











#### **Technical Snapshot**



#### SELL GOLD FEB @ 62600 SL 62800 TGT 62300-62100. MCX

#### **Observations**

Gold trading range for the day is 62040-62770.

Gold gains on renewed buying momentum as the U.S. labor market lost significant momentum last month.

ADP said that 103,000 jobs were created last month.

October's employment data was revised lower to 106,000 jobs, down slightly from the initial estimate of 113,000.

Fed Chair Jerome Powell said that it's clear the monetary policy is slowing the economy down as expected

#### OI & Volume



GOLD APR-FEB	364.00
GOLDMINI FEB-JAN	180.00

#### **Trading Levels**

Commodity	Expiry	Close	R2	R1	PP	\$1	\$2
GOLD	5-Feb-24	62440.00	62770.00	62610.00	62405.00	62245.00	62040.00
GOLD	5-Apr-24	62804.00	63135.00	62965.00	62780.00	62610.00	62425.00
GOLDMINI	5-Jan-24	62269.00	62615.00	62445.00	62250.00	62080.00	61885.00
GOLDMINI	5-Feb-24	62449.00	62760.00	62605.00	62415.00	62260.00	62070.00
Gold \$		2024.90	2045.03	2034.73	2026.00	2015.70	2006.97

Disclaimer: http://bit.ly/2ziDavw













#### **Technical Snapshot**



#### SELL SILVER MAR @ 75400 SL 76000 TGT 74600-74000. MCX

#### **Observations**

Silver trading range for the day is 74145-76045.

Silver dropped on profit booking as traders continued to bet on the end of the tightening campaign from major central banks

Prices hit a record high early in the month amid increasing bets the Fed would begin monetary easing next year.

The US trade gap widened slightly to \$64.3 billion in October 2023, the highest in three months

Investors now await the key US jobs on Friday for further clues on the Fed's plans.

#### OI & Volume



#### **Spread**

SILVER MAY-MAR	1138.00
SILVERMINI APR-FEB	1096.00


#### **Trading Levels**

Commodity	Expiry	Close	R2	R1	PP	\$1	<b>S2</b>
SILVER	5-Mar-24	74831.00	76045.00	75440.00	75095.00	74490.00	74145.00
SILVER	3-May-24	75969.00	77115.00	76545.00	76225.00	75655.00	75335.00
SILVERMINI	29-Feb-24	74876.00	75950.00	75410.00	75105.00	74565.00	74260.00
SILVERMINI	30-Apr-24	75972.00	76985.00	76480.00	76195.00	75690.00	75405.00
Silver \$		23.93	24.54	24.23	24.05	23.74	23.56

Disclaimer: http://bit.ly/2ziDavw











Page No. 6

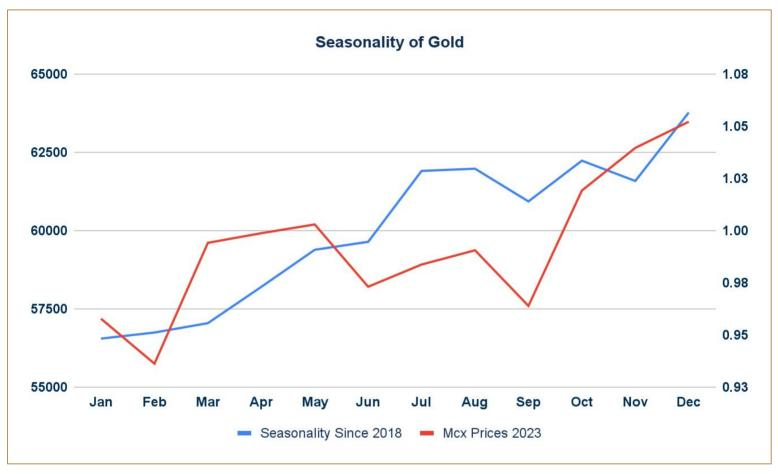
/kediaadvisory

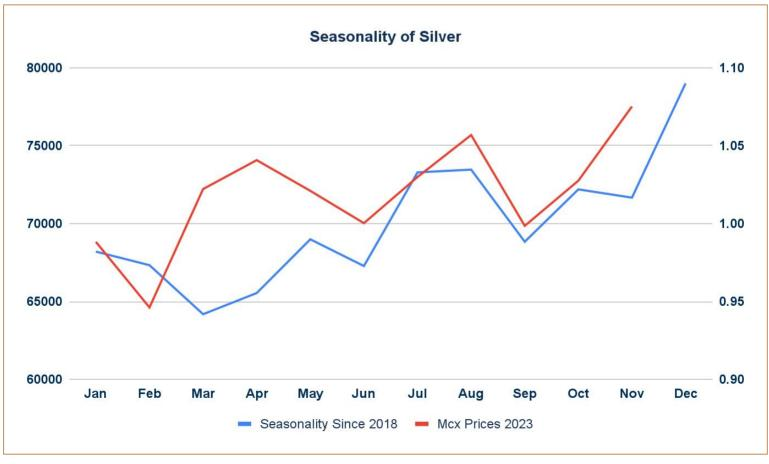
Gold gains on renewed buying momentum as the U.S. labor market lost significant momentum last month, according to the latest data from private-sector payrolls processor ADP. ADP said that 103,000 jobs were created last month. At the same time October's employment data was revised lower to 106,000 jobs, down slightly from the initial estimate of 113,000.

Asia Gold: Record high gold prices add to post – festival Iull in India demand - Physical gold dealers in India were forced to offer steeper discounts as record high prices accelerated a post-festival slowdown in demand, with the rise in local prices hurting activity in other Asian hubs as well. Indian dealers offered discounts of up to \$9 an ounce over official domestic prices up from the last week's discounts of \$6. In top gold consumer China, dealers charged premiums of \$25-\$35 per ounce over global spot prices, which were hovering near a seven-month peak, versus the \$20-\$40 premiums last week. Hong Kong dealers charged \$1.00-\$2.00 per ounce premiums. In Singapore, premiums rose slightly to \$1.25-\$3.

China's Jan Sept gold consumption climbs over 7% on rising investment interest - China's gold consumption in the first three quarters of 2023 climbed 7.32% from a year earlier on increasing demand amid economic recovery, the China Gold Association said. Consumption of the precious metal in the world's largest consumer totaled 835.07 metric tons in the January-September period, with over 66%, or 552.04 tons, in gold jewellery, a rise of 5.72% year-on-year. The rising pace of consumption of gold jewellery slowed down in the third quarter as buyers preferred to take a watchful stance amid lingering high gold prices, according to the association. The People's Bank of China continued to buy gold in September for the eleventh month in a row, increasing its reserves to 2191.55 tons by the end of the third quarter.

China's net gold imports via Hong Kong drop in October - China's net gold imports via Hong Kong fell for a second consecutive month in October, data showed, as a patchy economic recovery weighed on demand in the key bullion market. Net imports into China, traditionally the biggest gold consumer in the world, fell 23% to 26.793 metric tons in October, compared with 34.757 tons in September, data from the Hong Kong Census and Statistics Department showed. China's consumer prices swung lower in October, as key gauges of domestic demand pointed to weakness not seen since the pandemic, while factory-gate deflation deepened, casting doubts over the chances of a broad-based recovery.





Disclaimer: http://bit.ly/2ziDavw

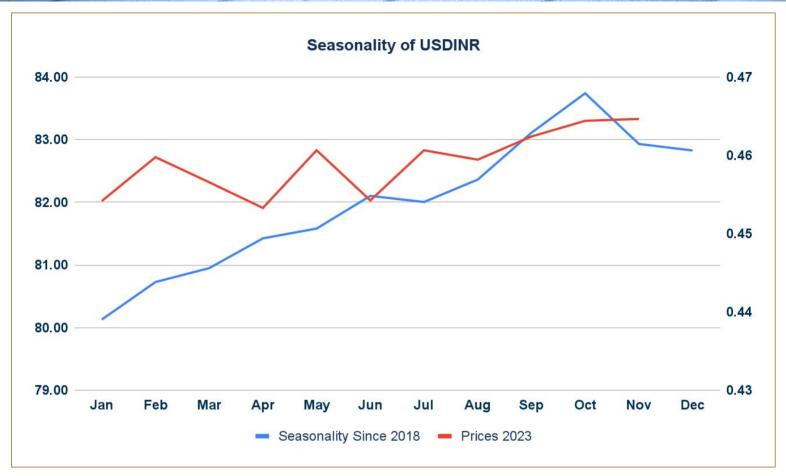




## **USDINR Seasonality & Economical Data**

07 Dec 2023





Date	Curr.	Data
Dec 4	EUR	German Trade Balance
Dec 4	EUR	Spanish Unemployment Change
Dec 4	EUR	Sentix Investor Confidence
Dec 4	USD	Factory Orders m/m
Dec 5	EUR	German Final Services PMI
Dec 5	EUR	Final Services PMI
Dec 5	EUR	PPI m/m
Dec 5	USD	Final Services PMI
Dec 5	USD	ISM Services PMI
Dec 5	USD	JOLTS Job Openings
Dec 6	EUR	German Factory Orders m/m
Dec 6	EUR	Retail Sales m/m
Dec 6	USD	ADP Non-Farm Change

Date	Curr.	Data
Dec 6	USD	Trade Balance
Dec 6	EUR	German Buba President Nagel
Dec 6	USD	Crude Oil Inventories
Dec 7	EUR	German Ind. Production m/m
Dec 7	EUR	Final Employment Change q/q
Dec 7	EUR	Revised GDP q/q
Dec 7	USD	Unemployment Claims
Dec 7	USD	Final Wholesale Inventories m/m
Dec 7	USD	Natural Gas Storage
Dec 8	EUR	German Final CPI m/m
Dec 8	USD	Average Hourly Earnings m/m
Dec 8	USD	Non-Farm Employment Change
Dec 8	USD	Unemployment Rate

Disclaimer: http://bit.ly/2ziDavw

kediaadvisory.com









This Report is prepared and distributed by Kedia Stocks & Commodities Research Pvt Ltd. Our SEBI REGISTRATION NUMBER - INH000006156. for information purposes only. The recommendations, if any, made herein are expressions of views and/or opinions and should not be deemed or construed to be neither advice for the purpose of purchase or sale through KSCRPL nor any solicitation or offering of any investment /trading opportunity. These information/opinions/ views are not meant to serve as a professional investment guide for the readers. No action is solicited based upon the information provided herein. Recipients of this Report should rely on information/data arising out of their own investigations. Readers are advised to seek independent professional advice and arrive at an informed trading/investment decision before executing any trades or making any investments. This Report has been prepared on the basis of publicly available information, internally developed data and other sources believed by KSCRPL to be reliable. KSCRPL or its directors, employees, affiliates or representatives do not assume any responsibility for or warrant the accuracy, completeness, adequacy and reliability of such information/opinions/ views. While due care has been taken to ensure that the disclosures and opinions given are fair and reasonable, none of the directors, employees, affiliates or representatives of KSCRPL shall be liable for any direct, indirect, special, incidental, consequential, punitive or exemplary damages, including lost profits arising in any way whatsoever from the information/opinions/views contained in this Report. The possession, circulation and/or distribution of this Report may be restricted or regulated in certain jurisdictions by appropriate laws. No action has been or will be taken by KSCRPL in any jurisdiction (other than India), where any action for such purpose (s) is required. Accordingly, this Report shall not be possessed, circulated and/ or distributed in any such country or jurisdiction unless such action is in compliance with all applicable laws and regulations of such country or jurisdiction. KSCRPL requires such a recipient to inform himself about and to observe any restrictions at his own expense, without any liability to KSCRPL. Any dispute arising out of this Report shall be subject to the exclusive jurisdiction of the Courts in India.



### **KEDIA STOCKS & COMMODITIES RESEARCH PVT LTD**

Mumbai, India

SEBI REGISTRATION NUMBER - INHO00006156

For more details, please contact: +91 93234 06035 / 96195 51022

Email: info@kediaadvisory.com

Regd.Off.: 1, 2, 3 & 4, 1st Floor, Tulip Bldg, Flower Valley Complex, Khadakpada Circle, Kalyan-(W), Mumbai-421301